Dust Efficacy of Clove Buds Powder, *Syzygium aromaticum* Alone and in Combination with Spinosad and Abamectin against the Adults of Granary Weevil, *Sitophilus granaries* (L.)

Mona M. Gaber; Youssry M. Ahmed; Saad M. Ismail; Mahmoud F. Mahmoud^{*} and Ibrahum Abubaker Plant Protection Department, Faculty of Agriculture, Suez Canal University

Received: 10/5/2021

Abstract: The present investigation is conducted to evaluate the dust efficacy of clove buds powder alone and as a carrier to abamectin and spinosad insecticides against the granary weevil, Sitophilus granaries. The objectives of the research also include scanning of the effective compounds existed in the tested plant by using GC-Mass equipment and estimating the effect of the tested plant on one of the digestive enzymes, amylase of the granary weevil, S. granaries. Efficacy of clove powder was assessed on wheat at four dosages of clove powder gm/100 gm of grain wheat (corresponding to 0.125, 0.25, 0.5 and 1%). The highest tested concentration of clove powder that is 1 gm/100 gm of wheat grains achieved 20, 78 and 100% mortality percent against adults of granary weevil after 1, 3 and 7 days post treatment, respectively. From the calculated toxicity parameters found that LC_{50} levels were 10.4, 0.34 and 0.23% of clove gm/100 gm of wheat grains after 1, 3 and 7 days post treatment, respectively. The lowest concentration of abamectin, which caused potentiation with clove powder was (5 ppm) and caused co-toxicity factor (32.3). The cotoxicity values increase with increasing the concentration of abamectin above 5 ppm. It was noted that, the highest tested concentration (Clove at 0.25% + 15 ppm of abamectin) achieved highest potentiation value of co-toxicity factor (144). The values of the co-toxicity factor were increased dependent on spinosad concentrations. The highest tested concentration of spinosad (140 ppm), showed a value of 108 co- toxicity when spinosad mixed with clove powder. Effects of clove powder at concentration of LC₅₀ on amylase activity of granary weevil, S. granarius at different temperature degrees, different time (min.) of inhibition reaction and the effect of pH on amylase activity in both treated and untreated insects were illustrated. It concluded that clove powder can be used to control granary weevils alone or when mixed with insecticides, spinosad or abamectin.

Keywords: Granary weevils, *Sitophilus granaries*, clove powder, spinosad, abamectin, co-toxicity and amylase activity

INTRODUCTION

Over years, insect damage to stored grains, pulses and cereals products has been of great concern. Quantitative and qualitative post-harvest losses of stored grains in stores, silos, and granaries ranged from 10-40% of overall production (Manandhar et al., 2018). Percentage losses had increased dramatically in the last years, because most storage insects are able to increase in numbers drastically within a relatively short time (Abbas et al., 2014). Insects of grains in granaries are controlled mainly by direct application of contact insecticides, known as grain protectants. These compounds include many insecticides of the synthetic organophosphorus (OPs) might that cause environmental pollution along with the presence of their residue in the grain, which pose health concerns to human (White and Leesch, 1995; Arthur, 1996). Use of insecticides in stored products is facing restrictions such as a high mammalian toxicity and expensive costs. In addition, pest populations are developing resistance to chemical insecticides (Phillips et al., 2000). Though there remains a need to continue to investigate safe and effective chemical control strategies for controlling insects on stored products. In this respect special attention is paid to insecticides with natural origin, such as spinosad and abamectin. This biopesticide has been reported to have fewer hazards for the environment and mammals than many other currently available pesticides (Thompson et al., 2000). Higher plants are a rich source of novel insecticides (Dev and Koul, 1997). Plant materials with insecticidal

properties have been used traditionally for generations throughout the world (Belmain et al., 2001). Botanical insecticides compared to synthetic ones may be safer for the environment. Further, these insecticides are less expensive, easily processed and used by farmers and small industries (Belmain et al., 2001). These insecticides are often active against a limited number of species biodegradable to nontoxic products, and are potentially suitable for use in integrated pest management for controlling insects on stored products. They could lead to the development of new classes of safer insect control agents (Kim et al., 2003). The present investigation shed light on the dust efficacy of Clove buds powder against the granary weevil, Sitophilus granaries. Further, use the tested plant powder as carrier materials for some insecticides (abamectin and spinosad) against the granary weevil, S. granaries and calculate Co-toxicity factor for the combination of plant powder with the tested insecticides. The objectives of the research also include scanning of the effective compounds existed in the tested plant by using GC-Mass equipment and estimating the effect of the tested plant on one of the digestive enzymes, amylase, on the granary weevil, S. granaries.

MATERIALS AND METHODS

Insect used: The tested insect was granary weevil, *Sitophilus granaries* (L.) (Coleoptera: Curculionidae). Adult insects were obtained from already existing culture in the Research Laboratory, Institution of Plant

*Corresponding author e-mail:mfaragm@hotmail.com

Protection, EL-Dokii - Giza. Sixty pairs of *S. granarius*, sexed following the reports of Odeyemi and Daramola (2000) and Adedire (2001) were introduced into 1 L plane glass jar containing 400 g of weevil - susceptible wheat grains and covered with muslin cloth. The jar was placed at ambient temperature of $30\pm3^{\circ}$ C and $70\pm5^{\circ}$ relative humidity.

Plant materials: The plant used in this study was Clove buds, *Syzygium aromaticum*. The materials of clove buds were sourced from the market. These plant materials were dried in an open laboratory and ground into very fine powder using an electric blender. The powders were packed in plastic containers with tight lids and stored in a refrigerator at 4°C prior to use.

Sampling of wheat grains: Wheat grains, *Triticum aestivum* hard red winter variety were obtained from newly stock grains free of insecticides from Ismailia Agricultural Research Station. Firstly, the grains were cleaned and disinfested by keeping at -5° C for 7 days to kill all hidden infestations. This is because all the life stages, particularly the eggs are very sensitive to cold (Koehler, 2003). The disinfested wheat grains were placed inside an oven at 40°C for 4 h (Jambere *et al.*, 1995) before they were stored in plastic containers with tight lids disinfested by swabbing with 90% alcohol.

Toxicity of plant powders: Portions of 0.25, 0.5, and 1 g of clove pods powder completed to 100 gm of clean undamaged and uninfected wheat grains in 250 ml glass jars to produce 0.25, 0.5 and 1% w/w concentration for the treated grains and in the control containers with no plant powders were added to the wheat grains. The containers with their contents were gently shaken to ensure thorough admixture of the wheat grains and treatment powders. Ten adults of a 10- day old adults S. granarius were introduced to each of the containers and covered. Three replicates of the treatments and untreated insects were laid out in Complete Randomized Design. The adult mortality was assessed after 1, 3 and 7 days of exposure. Adults were considered dead when probed with sharp objects and there were no responses.

Tested Insecticides:

a. Abamectin - Trade name: Abamectin® - Chemical class: Avermectin Chemical name: 5-O-demethylavermectin A1a (i) mixture with 5-O-demethyl-25-de(1-methylpropyl)-25-(1-methylethyl) avermectin A1a (ii).

b. Spinosad - Trade name: tracer $\ensuremath{\mathbb{R}}$ - Chemical class: Spinosyn - Chemical formulation: C₄₁H₆₅NO₁₀ (spinosyn A); C₄₂H₆₇NO₁₀ (spinosyn D).

Toxicity of insecticides carried on plant powder:

The following concentrations 0.5, 1, 5, 10 and 15 ppm of abamectin and 20, 60, 100, 120 and 140 ppm of spinosad were tested after preparing these concentrations in acetone solvent and loading them on 0.25 gm of the clove buds powder. These preparations were mixed with 100 gm of wheat grains at a concentration of 0.25% for each replicate. The containers with their contents were gently shaken to ensure thorough admixture of the wheat grains and treatment powders. Ten adults of a 10- day old adults

S. granarius were introduced to each of the containers and covered. Three replicates of the treatments and untreated insects were laid out in complete randomized design. The adult mortality was assessed after 1, 3 and 7 days of exposure. Adults were considered dead when probed with sharp objects and there were no responses. The mortality was observed after 1, 3 and 7 days of exposure. Co-toxicity factor which has been calculated according to the equation given by Mansour *et al.* (1966) as follows:

Co-toxicity factor =

<u>Observed mortality % - Expected mortality %</u> × 100 Expected mortality %

This factor was used to differentiate the results into three categories, a positive factor of (+20) or more is considered potentiation or synergism, a negative of (-20) or more means antagonism and intermediate values more than (-20) and less than (+20) indicate only additive effect.

Preparation of insects for enzyme analysis: The insects were prepared as described by bold. They were homogenized in distilled water (50 mg/l ml). Homogenates were centrifuged at 8000 r.p.m. for 15 min at 2°C in a refrigerated centrifuge. The deposits were discarded and the supernatants, which is referred as enzyme extract, can be stored at least one-week without appreciable loss of activity when stored at 5°C.

General method for determination of amylase activity: Generally, 20 µl of diluted enzyme solution was incubated for 10 min at 30°C with 250 µl 1% starch (soluble potato starch, Lintner grade, Sigma Chemical Co.) in 50 mM acetate buffer pH 5.0 containing 20 mM NaCl and 0.1 mM CaCl₂. The reaction was stopped by adding 250 µl DNS reagent to each tube in boiling water for 5 min. Samples were cooled, diluted with 2.5 ml H₂O and read at 550 nm on Spectronic 1201 (Beckman, USA). Glucose was used as a standard. Appropriate dilutions of enzyme supernatant were used to obtain a linear production of glucose equivalents. Generally, for each test, amylase activity was determined from triplicate analyses of three groups of seedlings. The enzyme activity was expressed as µg glucose released /min/gm fresh weight. Bernfeld (1955) and Al-Qodah (2007).

Determination of amylase activity at different reaction times: Measuring the enzyme activity at different reaction timeswith fixing the rest of the reaction conditions and according to the general method for estimating the enzyme activity, 20 μ l of diluted enzyme solution was incubated for 5, 10, 20 and 30 minat 30°C with 250 μ l 1% starch (soluble potato starch, Lintner grade, Sigma Chemical Co.) in 50 mM acetate buffer pH 5.0 containing 20 mM NaCl and 0.1 mM CaCl₂

Determination of amylase activity at different temperature degrees: $20 \ \mu l$ of diluted enzyme solution was incubated for 10 min at 15, 25, 35, 50 and 60°C with 250 μl 1% starch (soluble potato starch, Lintner grade, Sigma Chemical Co.) in 50 mM acetate buffer pH 5.0 containing 20 mM NaCl and 0.1 mM CaCl₂ according to the general method for amylase activity determination.

Determination of amylase activity at different pH levels:

Diluted enzyme solution was incubated with 250 μ l 1% starch (soluble potato starch, Lintner grade, Sigma Chemical Co.) for 10 min at 30°C in 50 mM acetate buffer pH 4,5,7 and 8 individual reactions then complete the reaction and the measurement according to the general method for amylase activity determination.

Assessment the effect of clove powder at LC_{50} level at the different tested conditions on amylase enzyme activity:

The activity of amylase enzyme was measured at different conditions of temperature, reaction times and pH levels in untreated adults of granary weevil and treated adults with LC_{50} of clove buds powder gm/100 gm of wheat grain.

Identification of chemicals of clove buds by GC/MS:

Plant extraction, clean up and the identification by GC-MS was performed in the Central for analyses of pesticides, Ministry of Agriculture. Agilent 6890 gas chromatograph equipped with an Agilent mass spectrometric detector, with a direct capillary interface and fused silica capillary column PAS-5 ms (30 mm \times 0.25 um film thickness). Samples were injected under the following conditions. Helium was used as carrier gas at approximately 1 ml/min., pulsed split less mode. The solvent delay was 3 min. and the injection size was 1.0 ul. The mass energy of 70 e.v. scanned from m/z 50 to 500. The ion source temperature was 230°C and the quadruple temperature was 150v above auto tune. The instrument was manually tuned using perfluoro tributyl amine (PFTBA). The GC temperature program was

started at 60°C for 3 min. then elevated to 280°C. at rate of 8°C/min, and 15 min. hold at 280°C the injector temperature was set at 280°C. Wiley and Nist 05 mass spectral data base was used in the identification of the separated peaks.

RESULTS AND DISCUSSION

Toxicological studies of clove buds powder:

This part of the investigation was intended to evaluate the efficacy of clove buds powder, Syzygium against the adults of granary weevil, S. granaries. Mortality was assessed after 1, 3 and 7 days of exposure and calculated LC25, LC50 and slopes of the regression lines as toxicity parameters. The mortality and toxicity of clove buds powder are tabulated in Table (1). The results clearly showed that there is an effect of Clove buds powders on adults of granary weevil. This effect is evident from the mortality and toxicity parameters during the first, third and seventh days after treatments. It is observed that the concentration 0.25 gm of cloves was the least concentration of the plant that had an effect against granary weevil adults, so this concentration was chosen to load pesticides on it and this will be explained in the next point of the investigation. The highest tested concentration of clove powder that is 1 gm/100 gm of wheat grains achieved 20, 78 and 100% mortality percent against adults of granary weevil after 1,3 and 7 days post treatment, respectively. From the calculated toxicity parameters found that LC₅₀ levels were 10.4, 0.34 and 0.23% of gm clove/100 gm of wheat grains after 1, 3 and 7 days after treatment, respectively.

Table (1): Effect of clove buds powder, S. aromaticum against granary weevil at different intervals of e	xposure
---	---------

Concentrations*	%, Mortality					
Concentrations*	1day	3 days	7 days			
Control	0.0	0.0	0.0			
0.125 gm	5	15	15			
0.25 gm	12	34	57			
0.5 gm	15	76	86			
1 gm	20	78	100			
Toxicity						
Slope± SE	0.885±0.2205	2.19±0.22	3.5±0.36			
Regression equation						
$\mathbf{Y} = \mathbf{a} + \mathbf{b} \mathbf{X}$	Y = 4.12 + 0.88X	Y=6+2.19X	Y=7.2+3.5X			
LC ₂₅ (% gm/100gm)	1.47	0.17	0.15			
LC ₂₅ Limits	(0.8 - 11.9)	0.17	(0.12 - 0.17)			
LC ₅₀ (% gm/100gm)	10.4	0.34	0.23			
LC ₅₀ Limits	(2.9 - 17.18)		(0.21 - 0.26)			

*gm of clove buds powder/ 100 gm of wheat grains

The effectiveness of cloves on stored seed pests which has been previously studied as a fumigation formula of clove essential oils by Yang *et al.* (2003) and Formisano *et al.* (2008). They discussed the contact toxicity of the clove oil and the safety of this oil on non-target organisms including mammals. Also, the efficacy of clove oil against *Sitophilus oryzae* demonstrated by Mishra *et al.* (2012) that *S.*

aromaticum essential oil has more insecticidal activity against *S. oryzae* than the other essential oils. Plata-Rueda *et al.* (2018) evaluated toxic effects, repellency and respiration rate caused by terpenoid constituents of cinnamon and clove essential oils against *Sitophilus granarius* and concluded that cinnamon and clove essential oil, and their terpenoid constituents were toxic and repellent to adult *S. granarius* and, therefore, have the potential to prevent or retard the development of insecticide resistance. The influence of different plant dried materials (as powder added to the products the pests feed on) on the cereal and flour pests has been widely researched (Blazejewska and Wyrostkiewicz, 1998). The use of spices is also less costly, easily available, safer and don't do any hazard using in the stores (Aslam *et al.*, 2002; Mahdi and Rahman, 2008).

According to Ashouri and Shayesteh (2010), who studied the activity of certain plants powder on adults of Sitophilus granaries concluded that plants powders have potential in protecting wheat against the tested species of tested insects. Regarding the side effects of synthetic pesticides, the study demonstrates that these plant powders can play an important role in protection of wheat from insect invasion during This technology is storage. cheap, safe, environmentally friendly and easy to adopt by smallscale farmer. Also, Khanal et al. (2021) evaluated the botanical Powders of certain plants for the management of rice weevil (Sitophilus oryzae) and found that botanical materials such as A. sativum, clove powder, A. calamus, rhizome dust and N. tabacum, leaf dust can be considered as excellent alternatives over the toxic pesticides for the management of rice weevil in wheat grain storage.

Joint action of tested insecticides carried on clove buds powder and the co-toxicity factors of the mixtures:

In practice, using the mixture of various classes of insecticides is an important approach of insecticide application to increase the control effect and avoid the insect developing resistance against a given pesticide. A similar strategy is also found and applied in the area of medicine. However, the interaction of different insecticides usually has three results: addition, antagonism and synergism. Whether synergism is influenced by many factors such as the pest species and class of insecticide used. Biochemically, the penetration, absorption, detoxification and target proteins of insecticides determine their interaction effects. Generally, synergistic action is preferably found in the mixture of insecticides have different mechanisms of action (Rozman et al., 2001). This part of research was interested in studying the effect of abamectin and spinosad against the granary weevil, S. granarius but by indirect application by loading the concentrations of these insecticides on the powder of clove buds and calculate the co- toxicity factors. In this investigation the combination effect of the mixtures (abamectin and spinosad with clove powder) was calculated only after 3 days of treatment, because the mortality percent of granary weevils by clove powder was close to 100% after seven day of the treatment, so the value of the co-toxicity factor cannot be calculated after 7 days of application. It is worth noting that the treatment of wheat grains with the tested concentrations of the insecticides alone did not give any toxicity against the granary weevils. The combination effects of clove buds powder at the concentration of 0.25% of wheat grains with abamectin and spinosad at different concentrations against

granary weevil after three days of exposure are shown in Table (2). The mortality percentage of granary weevil from the concentration 0.25 gm of clove/100 gm of wheat grains after 3 days of treatment were 34%, so the expected mortality was 34% to calculate the cotoxicity factor by the equation of Mansour et al. (1966). Results in Table (2) showed the observed toxicity and expected toxicity for all tested mixture concentrations. It is clear that the low concentrations of abamectin (0.5 and 1 ppm) have no effect against granary weevil and this is evident in the co-toxicity factor that was -26.4 and 2.9, respectively. The lowest concentration of abamectin, which caused potentiation with clove powder was (5 ppm) and caused co-toxicity factor (32.3). The co-toxicity values increase with increasing the concentration of abamectin above 5 ppm. It was noted that the highest tested concentration (Clove at 0.25% + 15 ppm of abamectin) achieved highest potentiation value of co-toxicity factor (144). We concluded from Table (2) that is better to load low concentrations of pesticide abamectin or spinosad on the clove powder, which reduces the effect of the pesticide residues on exposed grains and provide the necessary protection for grains from granary weevil, S. granarius. According to the results obtained from Andrić et al. (2011) that for high efficacy of spinosad and abamectin against S. oryzae adults exposure period of 14-days is necessary. This can be explained by significantly slower action of natural insecticides compared to pyrethroids and organophosphates Hertlein et al. (2011). But from the results of our research we concluded that the combination between natural insecticides as abamectin and spinosad reduced the control period from 14 days to 7 days almost. Most of the published studies involved the use of spinosad as a liquid formulation, but it is also available as a dust. The use of spinosad dust formulation may be more advantageous than a liquid formulation in some cases because the dust can be removed from the treated grain before it is milled according to (Chintzoglou et al., 2008). Moreover, there is evidence that liquid spinosad is not equally effective among different grains (Fang et al., 2002; Subramanyam, 2006). The results shown in Table (2) indicated that the lowest concentration of spinosad can cause potentiation in the mixture with clove powder against granary weevil was approximately 100 ppm. The values of the co-toxicity factor were increased dependent of spinosad concentrations. The highest tested concentration of spinosad (140 ppm), showed a value of 108 co-toxicity when spinosad mixed with clove powder. There is an important research in the field of joint effect that demonstrated by Adarkwah et al. (2017) to determine the toxicity of powders of Eugenia aromatic and Moringa oleifera alone or combined with enhanced diatomaceous earth (Probe-A®DE, 89.0% SiO2 and 5% silica aerogel) to adult Sitophilus granarius, Tribolium castaneum and Acanthoscelides obtectus and concluded that botanicals caused significant reduction of F1 adults compared to the control. Moreover, discussed combined action of botanical insecticides with DE as a grain protectant in an integrated pest management approach.

Mixtures concentrations	Observed mortality %	Expected mortality %	*Co-toxicity factor
Clove at 0.25% + 0.5 ppm of abamectin	25	34	-26.4
Clove at 0.25% + 1 ppm of abamectin	35	34	2.9 Ad
Clove at 0.25% + 5 ppm of abamectin	45	34	32.3 P
Clove at 0.25% + 10 ppm of abamectin	65	34	91.2 P
Clove at 0.25% + 15 ppm of abamectin	83	34	144 P
Clove at 0.25% + 20 ppm of spinosad	27	34	-20.5
Clove at 0.25% + 60 ppm of spinosad	40	34	17.6 Ad
Clove at 0.25% + 100 ppm of spinosad	58	34	70.6 P
Clove at 0.25% + 120 ppm of spinosad	67	34	97.1 P
Clove at 0.25% + 140 ppm of spinosad	71	34	108.8 P

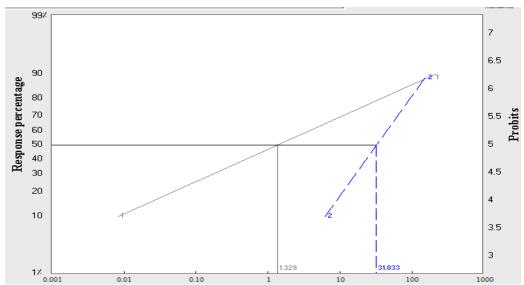
 Table (2): Toxicity combination of abamectin and spinosad with Clove powder at 0.25% of wheat grains against granary weevil after three days of exposure

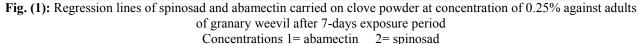
*Co-toxicity factor = Observed mortality % - Expected mortality $\frac{1}{2} \times 100$.

Expected mortality %

* (P) = potentiation since co- toxicity factor $\geq +20$

(Ad) = addition effect when Co-toxicity factor between +20, - 20





Effect of clove powder on amylase activity of granary weevil:

This part of the investigation which aims to study the activity of amylase enzyme under different conditions of temperature, pH and reaction times and Theoretical Maximum Velocity (Vmax) and Dissociation Constant (Michaels constant) (Km) also, study the effect of clove plant on amylase enzyme in adults of granary weevil under different conditions of temperature, pH and reaction times. Many insects, especially those feeding on grain products rich in starch depend on amylase for survival. Animals depend on digestive amylases to break down and utilize the starch in their food sources, and insect larvae that develop in starch-containing seeds require these digestive amylases for their development and survival. An excellent illustration of this principle comes from the work on the genetic engineering of peas and azuki

beans with the amylase inhibitor aAI-1 from the common bean, Phaseolus vulgaris (Shade et al., 1994; Ishimoto et al., 1995; Schroeder et al., 1995). When amylase inhibitor is expressed in the seeds of pea (Pisum sativum) or azuki bean (Vigna angularis), the seeds are resistant to several species of bruchid beetles (Callosobruchus maculatus F., Callosobruchus chinensis L. and Bruchus pisorum L.). The inhibitor prevents larval development presumably because it inhibits the digestive amylases of the larvae (Ishimoto and Kitamura, 1989) found that amylase inhibitor extracted from fruits of china berry, M azedrach results in significant in vivo inhibition of amylase activity in S. oryzae. Moreover, the same authors revealed that significant mortality was observed in adults of S. orvzae treated with the purified amylase inhibitor from china berry. Use of a genetic engineering strategy to make insect-resistant plants requires characterization of the a-amylases of the target insect, the identification of suitable inhibitors from plants or other sources, and the cloning of genes of those inhibitors (Valencia et al., 2000). Amylase enzyme activity was determine at different conditions of temperature, reaction times and pH on adults of granary weevil, S. granarius and illustrated in (Table 3). The results of Table (4) shows kinetic parameters terms of amylase in the granary weevil at 35°C and pH 7, Theoretical Maximum Velocity (V max) is 5.55 mg - glucose/min/mg protein (Michael's constant) (Km) is 0.1 mole starch hydrolysis to glucose/min/mg/protein. Effects of clove powder at concentration of LC₅₀ on amylase activity of granary weevil, S. granarius at different temperature degrees, different time (min.) of inhibition reaction and the effect of pH on amylase activity in both treated and untreated insects are illustrated in (Table 5). It is clear that the highest enzyme activity in the untreated insects and treated insects is recorded at a temperature of 35°C, however low inhibition of the enzyme activity 11% is deserved in clove powder treated insects. The most striking observation is the fact that enzyme activity in untreated insects is temperature - dependent till 35°C then decreased. However, inhibition of enzyme activity is fluctuated with highest inhibition is

recorded at 15°C and the lowest inhibition is observed at 35°C. It is clear that enzyme amylase activity is time-dependent with the highest level is recorded after 30°C for untreated insects. However, inhibition of amylase activity is time-dependent with the inhibition level is recorded after 20 min then reduced. As for the effect of pH on amylase activity in both treated and untreated insects, results revealed that the enzyme activity is reached the maximum at PH 7.0 in both treated and untreated insects. However, the inhibition of amylase at pH 7.0 is found to be 26% then reduced at pH 8 to become 0.7%.

Table (3): Amylase enzyme activity of granary weevil
adults at different conditions of temperature,
reaction times and pH levels

reaction times and pH levels			
Different condition	S	Enzyme Activity (mg glucose/min/mg protein)	
	15	4.92	
	25	6.52	
Temperature Degree	35	8	
°C.	50	5.86	
	60	4	
	5	2.02	
	10	4.12	
Time (min.)	20	6.40	
	30	7.56	
	4	6.47	
	5	8.14	
рН	7	8.49	
	8	4.43	

Table (4): Kinetic Terms on amylase enzyme activity of granary weevil, S. granarius at 35°C pH 7

Kinetic Parameters	Enzyme activity (mg glucose/min /mg protein)		
Theoretical Maximum Velocity (Vmax)	5.55		
Dissociation Constant (Michaels constant) (Km)	0.1 M 0.1 mole of starch hydrolysis to glucose/min/mg protein		

	•,•	Enzy (mg glucos	- Inhibition percent %	
Different conditions		Untreated insects		Treated insects with clove powder at LC ₅₀ level
	15	4.92	2.36	52
Temperature	25	6.52	4.96	23
Degree	35	8	7.12	11
°Č.	50	5.86	4.40	24
	60	4	3	25
	5	2.02	2.00	1
	10	4.12	3.01	26
Time (min.)	20	6.40	4.09	36
	30	7.56	5.89	22
	4	6.47	4.54	29
рН	5	8.14	6.10	25
	7	8.49	6.22	26
	8	4.43	4.11	7

Table (5): Effects of clove powder at concentration of LC_{50} on amylase activity of granary weevil, *S. granarius* at different temperature degrees, different time (min.) of inhibition reaction and the effect of pH on amylase activity in both treated and untreated insects

The reduction of α -amylase activity by plant extracts could be due to the plant-defense compounds, including inhibitors that act on insect gut enzymes as hydrolases, α -amylases and proteinases (Ryan, 1990; Franco et al., 2002). Some molecules of plants inhibit the activity of α -amylase in vitro (Chen *et al.*, 1992; Mendiola-Olaya et al., 2000; Prashanth et al., 2001; Franco et al., 2002) as well as other digestive enzymes of insects (Jing et al., 2005; Senthil Nathan, 2006). The reduction of this enzyme activity could also be due to a cytotoxic effect of different extracts on epithelial cells of mid gut that synthesize α -amylase. Cytological studies showed clearly a very marked cytotoxicity and disorganization of the mid gut epithelial cells of Tribolium castaneum larvae, after ingestion of P. harmala extract or pure harmaline. The cytotoxicity of the mid gut epithelial cells and the inhibition of aamylase activity could explain the observed developmental adverse and mortality of larvae of T. castaneum (Jbilou et al., 2008).

Identification of chemical constituents of clove flower, *S. aromaticum* by using GC/MS technique:

Chemical constituents of clove flowers, S. aromaticum by using GC/MS technique are tabulated in Table (6), where some phenolic compounds are found with the major compound is Phenol, in addition to 2methoxy3(2propenyl) with retention time 23.91 min and peak, area of 45.56. In Gas Chromatography Mass Spectrophotometry (GC/MS) analysis, it was found that eugenol was the major component of the oil of S. aromaticum (Mercy Bastine et al., 2013). It may be responsible for fumigant toxicity, oviposition deterrent, and inhibition of adult development of test insect. The insecticidal activity of the essential oil would be dependent on the active chemical constituents and the gross sensitivity of the target pest to the active chemical principles (Obeng-Ofori et al., 1997). Eugenol is widely used in agricultural applications to protect food from microorganisms during storage, which might have an effect on human health, and as a pesticide and fumigant (Mahdi and Rahman, 2008).

Peak	Component name	R _t (min)	Area %	Molecular Weight	formula
1	3Allyl6methoxyphenol	23.01	1.67	164	$C_{10}H_{12}O_2$
2	5amino1Hbenzimidazole- 3oxide	23.12	0.47	149	C ₇ H ₇ N ₃ O
3	Phenol,2methoxy4(2propenyl) (CAS)	23.28	12.45	164	$C_{10}H_{12}O_2$
4	2Pentyl3phenyl2propenal	23.43	13.40	202	$C_{14}H_{18}O$
5	Phenol, 2methoxy3(2propenyl)	23.91	45.56	164	$C_{10}H_{12}O_2$
6	ThujopseneI3 or Widdrene	24.81	22.49	204	$C_{15}H_{24}$
7	Eugenol	27.10	1.21	164	$C_{10}H_{12}O_2$

 Table (6): Chemical constituents of clove buds, S. aromaticum by using GC/MS technique

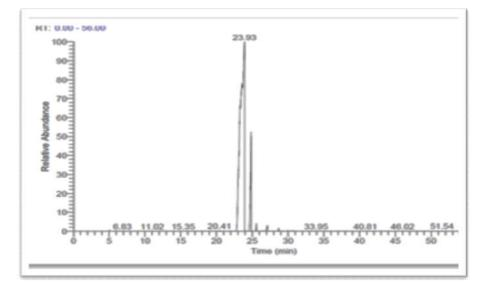
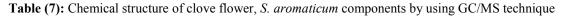
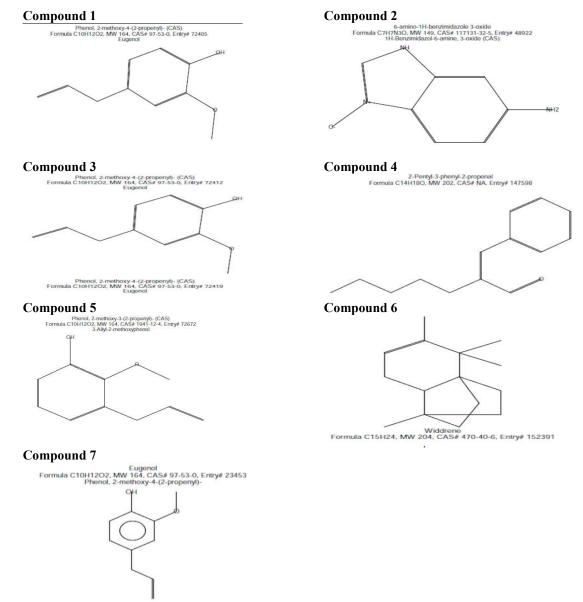


Fig. (2): Identification of clove flowers, S. aromaticum by using GC/MS technique





REFERENCES

- Abass, A. B., G. Ndunguru, P. Mamiro, B. Alenkhe, N. Mlingi and M. Bekunda (2014). Postharvest food losses in maize-based farming system of semi-arid savannah area of Tanzania. J. Stored Prod. Res., 57: 49-57.
- Adarkwah, C., D. Obeng-Ofori, V. Hörmann, C. Ulrichs and M. Schöller (2017). Bioefficacy of enhanced diatomaceous earth and botanical powders on the mortality and progeny production of Acanthoscelides obtectus Sitophilus (Coleoptera: Chrysomelidae), granarius (Coleoptera: Dryophthoridae) and (Coleoptera: Tribolium castaneum Tenebrionidae) in stored grain cereals. International Journal of Tropical Insect Science, 37(4): 243-258.
- Adedire, C. O. (2001). Biology, Ecology and control of insect pests of stored grains. In: pp 59-94. Ofuya, T. I. and Lale, N. E. S. (eds) pest of stored cereals and pulses in Nigeria. Dave Collins publications, Nigeria, pp. 59-94.
- Al-Qodah, Z. (2007). Determination of kinetic parameters of ∝-amylase producing thermophile *Bacillus sphaericus*. African Journal of Biotechnology, 6(6).
- Andrić, G., P. Kljajić and M. Pražić-Golić (2011). Effects of spinosad and abamectin on different populations of rice weevil *Sitophilus oryzae* (L.) in treated wheat grain. Pesticid Fitomedicina, 26(4): 377-384.
- Arthur, F. H. (1996). Grain protectants: current status and prospects for the future Journal of Stored Products Research, 32: 293-302.
- Aslam, M., Kh. Ali Khan and M. Z. H. Bajwa (2002). Potency of some spices against *Callosobruchus chinensis* L. Online Journal of Biological Sciences, 2(7): 449-452.
- Ashouri, S. and N. Shayesteh (2010). Insecticidal activities of two powdered spices, black pepper and red pepper on adults of *Rhyzopertha dominica* (F.) and *Sitophilus* granaries (L.). Mun. Ent. Zool, 5(2): 600-607.
- Belmain, S. R., G. E. Neal, D. E. Ray and P. Golob (2001). Insecticidal and vertebrate toxicity associated with ethnobotanicals used as postharvest protectants in Ghana. Food and chemical toxicology, 39(3): 287-291.
- Blazejewska, A. and K. Wyrostkiewicz (1998). The influence of foeniculum vulgare fruit powder. EJPAU, 1(1): 05. Available in: http://www.ejpau.media.pl/volume1/issue1/ag ronomy/art-05.html
- Chen, M. S., G. Feng, K. C. Zen, M. Richardson, S. Valdes-Rodriguez, G. R. Reeck and K. J. Kramer (1992). a-amylases from three species of stored grain coleopteran and their inhibition by wheat and corn proteinaceous inhibitors. Insect Bio chem. Mol. Biol., 22: 261-268.
- Chintzoglou, G., C. G. Athanassiou and F. H. Arthur (2008). Insecticidal effect of spinosad dust, in combination with diatomaceous earth, against

two stored-grain beetle species. Journal of Stored Products Research, 44(4): 347-353.

- DEV, S. and O. Koul (1997). Insecticides of natural origin. New York: Harwood Academic, 352p.
- Fang, L., B. Subramanyam and F. H. Arthur (2002). Effectiveness of spinosad on four classes of wheat against five stored-product insects. J. Econ. Entomol., 95: 640-650.
- Formisano, C., D. Rigano, F. Senatore, M. S. Simmonds, A. Bisio, M. Bruno and S. Rosselli (2008). Essential oil composition and antifeedant properties of *Bellardia trixago* (L.) All. (sin. *Bartsia trixago* L.) (Scrophulariaceae). Biochemical Systematics and Ecology, 36(5-6): 454-457.
- Franco, O. L., D. J. Rigden, F. R. Melo and M. F. Grossi-de-Sa (2002). Plant a-amylase inhibitors and their interaction with insect aamylase. Structure, function and potential for crop protection. Eur. J. Biochem., 269: 397-412.
- Hertlein, M. B., G. D. Thompson, B. Subramanyam and C. G. Athanassiou (2011). Spinosad: a new natural product for stored grain protection. Journal of Stored Products Research, 47(3): 131-146.
- Ishimoto, M. and K. Kitamura (1989). Growth inhibitory effects of an a- amylase inhibitor from kidney bean, *Phaseolus vulgaris* (L) on three species of bruchids (Coleoptera: Bruchidae). Appl. Entomol. Zool., 24: 281-286.
- Ishimoto, M., K. Suzuki, M. Iwanaga, F. Kikuchi and K. Kitamura (1995). Variation of seed aamylase inhibitors in the common bean. Theor. Appl. Genet., 90: 425-429.
- Jambere, B., D. Obeng Ofori and A. Hassanali (1995). Products derived from the leaves of *Ocimum kilmandsharicum*as post-harvest grain protestant against the infection of three major stored insect product pests. Bull. Entomol. Res., 85: 351-367.
- Jbilou, R., H. Amri, N. Bouayad, N. Ghailani, A. Ennabili and F. Sayah (2008). Insecticidal effects of extracts of seven plant species on larval development, α-amylase activity and offspring production of *Tribolium castaneum* (Herbst)(Insecta: Coleoptera: Tenebrionidae). Bioresource technology, 99(5): 959-964.
- Jing, L., Y. Fang, X. Ying, H. Wenxing, X. Meng, M. Syed, N. Syed and C. Fang (2005). Toxic impact of ingested Jatropherol-1 on selected enzymatic activities and the ultrastructure of midgut cells in silkworm, *Bombyx mori* L. J. Appl. Entomol., 129: 98-104.
- Khanal, D., S. B. Neupane, A. Bhattarai, S. Khatri-Chhetri, N. Nakarmi, S. Sapkota and V. Sharma (2021). Evaluation of Botanical Powders for the Management of Rice Weevil (*Sitophilus oryzae* L. Coleoptera: Curculionidae) in Rupandehi, Nepal. Advances in Agriculture, 2021.

- Kim, S., J. Y. Roh, D. H. kim, H. S. Lee and Y. J. Ahn (2003). Insecticidal activities of aromatic plant extracts and essential oils against *Sitophilus* oryzae and *Callosobruchus chinensis*. Journal of Stored Products Research, 39: 293-303.
- Koehler, P. G. (2003). Biopesticides sheet. Entomology and Nematology Dept, University of Florida, Gainesuilla, 2: 326.
- Mahdi, S. H. A. and M. K. Rahman (2008). Insecticidal effect of some spices on *Callosobruchus* maculatus (Fabricius) in black gram seeds. University journal of zoology, Rajshahi University, 27: 47-50.
- Manandhar, A., P. Milindi and A. Saha (2018). An overview of the post-harvest grain storage practices of small holder farmers in developing countries. Agriculture, 8(4): 57-83.
- Mansour, N. A., M. F. El-Defrawi, A. Tappozada and M. Zeid (1966).Toxicological studies of the Egyptian cotton leaf worm *Prodenialitura* VI potentiation and antagonism of organophosphorus and carbamate insecticides. J. Econ. Entomol., 59(2): 307-311.
- Mendiola-Olaya, E., A. V. Jimenez, S. V. Rodriguez, J. D. Frier and A. B. Labra (2000). Digestive amylase from the larger grain borer, *Prostephanus truncatus* Horn. Comp. Biochem. Physiol., 126: 425-433.
- Mercy Bastine, C., S. Mohanapriya and R. Caroline Jeba (2013). GCMS analysis of methanol extract of buds of *Syzygium aromaticum*. Indo American Journal of Pharmaceutical Research, *3*(7): 5485-5491.
- Mishra, B. S. P. Tripathi and C. P. M. Tripathi (2012). Repellent effect of leaves essential oils from *Eucalyptus globules* (Mirtaceae) and *Ocimum basilicum* (Lamiaceae) against two major stored grain insect pests of Coleopterons. Nature and Science, 10(2): 50-54.
- Obeng-Ofori, D., C. H. Reichmuth, J. Bekele and A. Hassanali (1997). Biological activity of 1, 8 cineole, a major component of essential oil of *Ocimum kenyense* (Ayobangira) against stored product beetles. Journal of Applied Entomology, 121(1-5), 237-24.
- Odeyemi, O. O. and A. M. Daramola (2000). Storage practices in the tropics: Food storage and pest problems. First Edition, Dave Collims Publication, Nigeria, 2: 235.
- Bernfeld, P. (1955). Amylases alpha and beta. Methods Enzymol, 1: 149-158.
- Phillips, T. W., R. C. Berberet and G. W. Cuperus (2000). Post Harvest Integrated Pest Management. In: Encyclopedia of Food Science and Technology, Francis, F.J. (Ed.). 2nd Ed. John Wiley and Sons, New York, USA., pp: 2690-2701.
- Plata-Rueda, A., J. M. Campos, G. da Silva Rolim, L. C. Martínez, M. H. Dos Santos, F. L.

Fernandes and J. C. Zanuncio (2018). Terpenoid constituents of cinnamon and clove essential oils cause toxic effects and behavior repellency response on granary weevil, *Sitophilus granarius*. Ecotoxicology and environmental safety, 156: 263-270.

- Prashanth, D., R. Padmaja and D. S. Samiulla (2001). Effect of certain plant extracts on alphaamylase activity. Fitoterapia, 72: 179-181.
- Rozman, K. K., J. Doull and W. J. Hayesjr (2001). Does, Time, and Other Factors Influencing Toxicity. In Handbook of Pesticide Toxicology, 2nd 1: 1-93.
- Ryan, C. A. (1990). Protease inhibitors in plants: genes for improving defenses against insects and pathogens. Phytopathology, 28: 425-449.
- Schroeder, H. E., S. Gollasch, A. Moore, L. M. Tabe, S. Craig, D. Hardie, M. J. Chrispeels, D. Spencer and T. J. V. Higgins (1995). Bean aamylase inhibitor confers resistance to the pea weevil, *Bruchus pisorum*, in genetically engineered peas (*Pisum sativum* L.). Plant Physiol., 107(4): 1233-1239.
- Senthil Nathan, S. (2006). Effects of Melia azedarach on nutritional physiology and enzyme activities of the rice leaf folder medinalis Cnaphalocrocis (Guene'e) (Lepidoptera: Pyralidae). Pestic. Biochem. Physiol., 84: 98-108.
- Shade, R. E., H. E. Schroeder, J. J. Pueyo, L. M. Tabe, L. L. Murdock, T. J. V. Higgins and M. J. Chrispeels (1994). Transgenic pea seeds expressing the a-amylase inhibitor of the common bean are resistant to bruchid beetles. Bio/Technology, 12: 793-796.
- Subramanyam, B. H. (2006). Performance of spinosad as a stored grain protectant. Proceedings of the 9th International Working Conference on Stored Product Protection, Campinas, Brazil, ABRAPOS-Brazilian Post-harvest Association, Brazil, pp. 250-257.
- Thompson, G. D., R. Dutton and T. C. Sparks (2000). Spinosad-a case study: An example from a natural products discovery programme. Pest. Manage. Sci., 56: 696-702.
- Valencia, A. E., G. E. Bustillo, M. J. Ossa and M. J. Chrispeels (2000). Amylases of the coffee berry borer (*Hypothenemus hampei*) and their inhibition by two plants amylases inhibitors. Insect Biochem. Mol. Biol., 30: 207-213.
- White, N. D. and J. G. Leesch (1995). Chemical control. Integrated management of insects in stored products, 287-330.
- Yang, Y. C., S. H. Lee, W. J. Lee, D. H. Choi and Y. J. Ahn (2003). Ovicidal and adulticidal effects of *Eugenia caryophyllata* bud and leaf oil compounds on *Pediculus capitis*. Journal of agricultural and food chemistry, 51(17): 4884-4888.

التأثير التعفيرى لمسحوق براعم القرنفل بمفرده وعند الخلط مع كلا من مبيد الابامكتين و الاسبينوساد ضد الحشرة البالغة لسوسة القمح

منى محمد جابر، يسرى محمد احمد، سعد محمد إسماعيل، محمود فرج محمود، إبراهيم أبو بكر قسم وقاية النبات، كلية الزراعة، جامعة قناة السويس

تمت هذه الدراسة بهدف تقييم فاعليه التعفير بمسحوق براعم القرنفل بمفرده أو عند خلطه مع مبيدات الحشرات الإبامكتين والاسبيوساد ضد الحشرات البالغة لسوسة القمح. قياس تأثير مسحوق القرنفل على احد الإنزيمات الهاضمة في الحشرات وهو إنزيم الاميليز ثم التعرف على ٥. و ١٠) جم مسحوق القرنفل التي يرجع إليها تأثيره السام. كانت التركيزات المختبرة من مسحوق براعم القرنفل (٦٠٠، ٢، ٩. و ١٠) جم مسحوق القرنفل/ ١٠٠ جم من حبوب القمح. وكانت النسبة المؤوية لموت الحشرات المعاملة بأعلى تركيز مختبر من مسحوق القرنفل (١٠%) هي ٢٠ و ٢٨ و ٢٠٠٪ بعد ١ و ٣ و٢ أيام من المعاملة. وكانت التركيزات المختبرة من مسحوق براعم القرنفل (٦٠، ٢، ٢، القرنفل (١٠%) هي ٢٠ و ٢٨ و ٢٠٠٪ بعد ١ و ٣ و٢ أيام من المعاملة. وكانت التركيزات القاتلة لـ ٥٠ % من الأفراد المعاملة هي ١٠٠ نور ٣٢. •٪ بعد يوم ٣٠ و ٢ أيام من المعاملة، على التوالي. وجد من نتائج السمية المشتركة عند خلط مبيد الابامكتين مع مسحوق القرنفل أن اقل تركيز من مبيد الابامكتين يمكن أن يحدث تقويه (٥ جزء في المليون) و عامل السمية المشتركة عند خلط مبيد الابامكتين مع مسحوق القرنفل زيادة تركيز من مبيد الابامكتين يمكن أن يحدث تقويه (٥ جزء في المليون) و عامل السمية المشتركة (٣٢.٣). تزداد قيم السمية المشتركة مع زيادة تركيز أبامكتين فوق ٥ جزء في المليون. لوحظ أن أعلى تركيز تم اختباره (القرنفل عند ٢٠.٪ + ١٥ جزء في المليون من أبامكتين) زيادة تركيز تم اميز الابامكتين يمكن أن يحدث تقويه (٥ جزء في قم عامل السمية المشتركة اعتمادًا على تركيزات السبينوساد أيضًا. وذيادة تركيز من مبيد الابامكتين يمكن أن يحدث تقويه (٥ جزء في قم عامل السمية المشتركة اعتمادًا على تركيزات السبينوساد أيضًا. وذياد تركيز من مبيد الابامكتين وق ٥ جزء في المليون) ، أظهر قيمة سمية مشتركة ١٠٨ عند ٢٠. لم جزء في المليون من أبامكتين) اعلى تركيز تم اختباره من سبينوساد (١٤٠ جزء في المليون) ، أظهر قيمة سمية مشتركة ١٠٨ عند خلط سبينوساد مع مسحوق القرنفل. تم فى أعلى تركيز تم اختباره من السمية المشتركة (١٤٠ من منا السمية المشتركة عند خلط سبينوساد أيضاً. هذا البحث أيضا توضيح تأثير درجات الحرارة المختلفة ومستويات الأس الهيدروجيني وتأثير التغيير من زمن التفاعل على نشاط إنزيم الاميليز المستخلص من الحشرات البالغة لسوسة القمح. ويمكن الاستخلاص من هذا البحث إمكانية مكافحة سوسة الق